

Civil Aviation Rules

Part 137, Initial Issue

Agricultural Aircraft Operations

These rules are made by the Minister of Transport under section 52 of the Civil Aviation Act 2023 after having certified the rules in accordance with clause 8 of Schedule 1 of that Act.

Made at Wellington on

day of Decou

by Hon Simeon Brown

Minister of Transport

Rule Objective

The objective of Part 137 is to maintain a safe operating environment for agricultural aviation operations. This Part prescribes rules that are in addition to, and exceptions from, the general operating and flight rules contained in Part 91, for pilots performing or being trained to perform agricultural aircraft operations.

Part 137 also prescribes additional instrument and equipment requirements for aircraft conducting agricultural aircraft operations, as well as requirements for the certification and operation of persons performing commercial agricultural aircraft operations.

Effective date of rule

Part 137 comes into force on 5 April 2025

Administering Agency

The administering agency responsible for administering these rules is the Civil Aviation Authority of New Zealand.

Availability of rules

Civil Aviation Rules are available from—

CAA website: http://www.aviation.govt.nz/ Freephone: 0800 GET RULES (0800 438 785)

List of Rules

Subpart	A — General	5
137.1	Purpose	5
137.3	Pilot qualifications	5
137.5	Requirement for certificate	5
137.7	Reserved	5
137.9	Accidents and incidents	5
	B — Flight Rules	6
137.51	Purpose	6
137.53	Reserved	6
137.55	Direction of turns at aerodromes	6
137.57	Reserved	6
137.59	Reserved	6
137.61	Operations over congested areas	6
137.63	Operations over non-congested areas	7
137.65	Fuel reserves	7
	C — Special Flight Rules	8
137.101	Purpose	
137.103	Maximum take-off weight	
137.105	Take-off distance and flight path — no third party risk	
137.107	Take-off distance — third party risk	8
137.109	Take-off flight path — third party risk	9
Subpart	D — Commercial Operations - General	10
137.151	Application for certificate	
137.153	Issue of certificate	
137.155	Safety management	11
137.157	Duration of certificate	11
137.159	Renewal of certificate	
137.160	Agricultural aircraft operator safety management documentation	11
	E — Commercial Operations – Operating Requirements	
137.201	Records	
137.203	Remote base operations	13

137.205	Operations over congested areas	. 13
137.207	Personnel requirements	. 14
137.209	Changes to operations	. 14
	— Instruments and Equipment	14
137.251	Purpose	
137.253	General	
137.255	Seating and restraints	. 15
137.257	Additional instruments	. 15
137.259	Additional equipment	. 15
Appendix	A — Third Party Risk	16
Appendix	B — Overload Weight Determination	16
Appendix		18
	Senior person responsible for agricultural operations (chief pilot)	
Table C.2	Senior person responsible for the system for safety management	. 18
	D — Instruments and Equipment Airworthiness Design	
Standard		18
-	g and restraints	
	ed	
D.3 Hoppe	rs and spray tanks	. 18
D.4 Hoppe	r upper level contents	. 19
D.5 Jettison	n system	. 19
D 6 Markin	ngs and placards	20

Subpart A — General

137.1 Purpose

This Part prescribes—

- (1) rules additional to the general operating and flight rules in Part 91, for a pilot performing, or being trained to perform, an agricultural aircraft operation; and
- (2) exceptions from the general operating and flight rules in Part 91 for a pilot performing, or being trained to perform, an agricultural aircraft operation; and
- (3) rules governing the certification and operation of a person performing a commercial agricultural aircraft operation.

137.3 Pilot qualifications

- (a) A pilot of an aircraft performing an agricultural aircraft operation for the purpose of aerial topdressing, aerial spraying, or aerial VTA must hold the current and appropriate agricultural ratings in accordance with Part 61.
- (b) Despite paragraph (a), a pilot is not required to hold an agricultural rating if they are training for an agricultural, aerial topdressing, aerial spraying, or aerial VTA rating under the direct supervision of a holder of a category E flight instructor rating issued in accordance with Part 61.

137.5 Requirement for certificate

No person may perform a commercial agricultural aircraft operation except under the authority of, and in accordance with the provisions of, an agricultural aircraft operator certificate issued in accordance with Subpart D.

137 7 Reserved

137.9 Accidents and incidents

A person performing an agricultural aircraft operation who is involved in an accident or incident must notify the Director of the accident or incident in accordance with Part 12.

Subpart B — Flight Rules

137.51 Purpose

This Subpart prescribes additional rules to, and exceptions from, the general operating and flight rules in Part 91, for a pilot performing, or being trained to perform, an agricultural aircraft operation.

137.53 Reserved

137.55 Direction of turns at aerodromes

A pilot performing, or being trained to perform, an agricultural aircraft operation may turn in a direction other than that prescribed in Part 91 or under Part 93, when approaching for a landing at, or after take-off from, an aerodrome if—

- (1) the aerodrome is used solely for agricultural aircraft operations; or
- (2) the aerodrome displays the ground signal prescribed in Part 91 indicating that an agricultural aircraft operation is being conducted from that aerodrome.

137.57 Reserved

137.59 Reserved

137.61 Operations over congested areas

Notwithstanding Part 91, a pilot performing an agricultural aircraft operation over a congested area of a city, town, or settlement may, for the proper accomplishment of the operation, fly below the minimum height prescribed in Part 91 if—

- (1) the pilot performs the operation on behalf of a Government department or Crown entity; and
- (2) the pilot performs the operation in accordance with conditions and limitations prescribed by the Director; and
- (3) the pilot performs the operation under the authority of an agricultural aircraft operator certificate issued in accordance with this Part; and

(4) the holder of the agricultural aircraft operator certificate has complied with rule 137.205.

137.63 Operations over non-congested areas

- (a) Despite rule 91.311(a)(2), a pilot performing, or being trained to perform, an agricultural aircraft operation over any area other than a congested area of a city, town, or settlement, may fly at any height above the surface and at any distance from an obstruction if—
 - (1) the pilot takes reasonable care to perform the operation without creating a hazard to any person or property on the surface; and
 - (2) the height flown and the distance from any obstruction for an approach, turnaround, and departure is not less than that necessary for the effective and safe conduct of the operation.
- (b) Despite rule 91.311(a)(2), a pilot performing, or being trained to perform, an agricultural aircraft operation over any area other than a congested area of a city, town, or settlement, may fly between a loading area and the associated treatment area, or between one treatment area and the next at a height less than that required by rule 91.311(a)(2) if—
 - (1) the distance is less than 5 nautical miles; and
 - (2) the pilot takes reasonable care to conduct the flight without creating a hazard to any person or property on the surface.

137.65 Fuel reserves

Notwithstanding Part 91, a pilot performing, or being trained to perform, an agricultural aircraft operation must ensure that the aircraft has the following minimum fuel reserves:

- (1) for aeroplanes, 30 minutes flight time;
- (2) for helicopters, 3 times the anticipated flight time or 30 minutes flight time, whichever is the lesser.

Subpart C — Special Flight Rules

137.101 Purpose

This Subpart prescribes exceptions to the general operating and flight rules in Part 91 for a pilot performing, or being trained to perform, an agricultural aircraft operation in an aeroplane issued with a restricted category airworthiness certificate under Part 21 Subpart H for the purpose of an agricultural aircraft operation.

137.103 Maximum take-off weight

- (a) Notwithstanding Part 91 and subject to paragraph (b), a pilot performing, or being trained to perform, an agricultural aircraft operation in an aeroplane must not take off at a weight greater than the MCTOW prescribed in the aeroplane's flight manual unless—
 - (1) the pilot complies with the procedures listed in Appendix B; and
 - (2) the aeroplane is equipped with a jettison system that, in accordance with D.5, is capable of discharging not less than 80 percent of the aeroplane's maximum hopper load within five seconds of the pilot initiating the jettison action.
- (b) Where there is a third party risk as defined in Appendix A, the pilot must determine the maximum take-off weight in accordance with rules 137.107 and 137.109.

137.105 Take-off distance and flight path — no third party risk

A pilot performing, or being trained to perform, an agricultural aircraft operation in an aeroplane where there is no third party risk as defined in Appendix A is not required to comply with the following:

- (1) the take-off distance specified in the aeroplane flight manual;
- (2) the take-off flight path gradient specified in the aeroplane flight manual.

137.107 Take-off distance — third party risk

(a) Subject to paragraph (b), a pilot performing, or being trained to perform, an agricultural aircraft operation in an aeroplane, where there is a third party risk as defined in Appendix A, must ensure that the take-off

distance available is greater than the take-off distance specified in the aeroplane flight manual multiplied by a factor of 1.2.

- (b) When calculating the take-off distance, the pilot must take the following factors into account:
 - (1) the weight of the aeroplane at the commencement of the take-off run;
 - (2) the pressure altitude of the aerodrome;
 - (3) the ambient temperature at the aerodrome;
 - (4) the runway surface type and condition;
 - (5) the runway slope in the direction of take-off;
 - (6) not more than 50% of the headwind component or not less than 150% of the tailwind component.

137.109 Take-off flight path — third party risk

- (a) Subject to paragraph (b), a pilot performing, or being trained to perform, an agricultural aircraft operation in an aeroplane where there is a third party risk as defined in Appendix A must ensure that the take-off flight path clears all obstacles by—
 - (1) a vertical distance of at least 50 feet plus 0.025D; or
 - (2) a lateral distance of at least 30 metres plus 0.1D—

where D is the horizontal distance travelled by the aircraft from the end of the take-off distance available.

- (b) When calculating compliance with paragraph (a), the pilot must take the following factors into account:
 - (1) the take-off flight path must begin at a height of 50 feet above the take-off surface at the end of the take-off distance required by rule 137.107 and end at a height of 500 feet above the take-off surface;
 - (2) the aeroplane must not be banked at an angle exceeding 20 degrees;

(3) obstacles which have a lateral distance greater than 150 metres from the planned flight path may be disregarded.

Subpart D — Commercial Operations - General

137.151 Application for certificate

An applicant for the grant of an agricultural aircraft operator certificate must complete the approved CAA form and submit it to the Director with a payment of the appropriate application fee prescribed by regulations made under the Act.

137.153 Issue of certificate

An applicant is entitled to an agricultural aircraft operator certificate if the Director is satisfied that, in accordance with section 75 of the Act,—

- (1) the applicant has employed, contracted, or otherwise engaged a senior person identified as the chief executive who has the authority to ensure that all activities can be financed and carried out in accordance with this Part; and
- (2) the applicant has employed, contracted, or otherwise engaged a senior person or persons responsible to the chief executive who are responsible for—
 - (i) agricultural operations including flight operations and the supporting ground operations (chief pilot):
 - (ii) the system for safety management required under rule 137.155; and
- (2A) the senior persons referred to in paragraph (2) meet the qualifications, competency and experience requirements specified in Appendix C; and
- (3) the applicant and the senior persons required by paragraphs (1) and (2) are fit and proper persons; and
- (4) the granting of the certificate is not contrary to the interests of aviation safety.

137.155 Safety management

An applicant for an agricultural aircraft operator certificate must establish, implement, and maintain a system for safety management in accordance with rule 100.3.

137.157 Duration of certificate

- (a) An agricultural aircraft operator certificate may be granted or renewed for a period of up to 5 years.
- (b) An agricultural aircraft operator certificate remains in force until it expires or is suspended or revoked.
- (c) The holder of an agricultural aircraft operator certificate that expires or is revoked must immediately surrender the certificate to the Director.
- (d) The holder of an agricultural aircraft operator certificate that is suspended must immediately produce the certificate to the Director for appropriate endorsement.

137.159 Renewal of certificate

- (a) If the holder of an agricultural aircraft operator certificate wishes to apply for renewal of their certificate, they must use the approved CAA form.
- (b) The application must be submitted to the Director before the application renewal date specified on the certificate or if no such date is specified, not less than 60 days before the certificate expires.

137.160 Agricultural aircraft operator safety management documentation

- (a) An applicant for an agricultural aircraft operator certificate must provide the Director with a document containing—
 - (1) the documentation required by rule 100.3(b) to establish and maintain the system for safety management; and
 - (2) the title, name, duties, and responsibilities of the senior person responsible for the system for safety management; and
 - (3) information that identifies the lines of safety responsibilities within the organisation.

- (b) The chief executive of the applicant's organisation must provide the Director with a statement signed by the chief executive on behalf of the organisation confirming that the information provided under paragraph (a)(1)—
 - (1) demonstrates the organisation's means and methods for ensuring ongoing compliance with Part 100; and
 - (2) is required to comply with Part 100.

Subpart E — Commercial Operations – Operating Requirements

137.201 Records

- (a) The holder of an agricultural aircraft operator certificate must maintain accurate records at the certificate holder's principal place of operation of the following:
 - (1) the name and address of each client;
 - (2) the date of each agricultural aircraft operation;
 - (3) the name and quantity of the material that is dispensed on each agricultural aircraft operation;
 - (4) the name, address, flight crew licence number, and rating details of each pilot performing an agricultural aircraft operation;
 - (5) the date each pilot was issued with their agricultural rating or the date of the last successful completion by each pilot of the annual competency check required in accordance with Part 61, whichever occurred later;
 - (6) where applicable, the date each pilot was issued with their pilot chemical rating or the date of the last successful completion by each pilot of the refresher course required in accordance with Part 61, whichever occurred later.
- (b) The records required under paragraph (a) must be retained for a period of not less than 2 years from the date of completion of the operation.

137.203 Remote base operations

The holder of an agricultural aircraft operator certificate who performs a commercial agricultural aircraft operation for a period of 14 or more consecutive days from a base which is not the operator's principal place of operation must appoint a base pilot who—

- (1) holds a current agricultural rating; and
- (2) is responsible for the operations from that remote base; and
- (3) may be responsible for arranging work rosters and maintaining records.

137.205 Operations over congested areas

- (a) A holder of an agricultural aircraft operator certificate who intends to perform an agricultural aircraft operation over a congested area of a city, town, or settlement must—
 - (1) in conjunction with, and for the briefing of every person and organisation involved in the operation, document a plan for the operation; and
 - (2) ensure that every person and organisation involved in the operation is briefed on the plan that is required under paragraph (a)(1); and
 - (3) give notice of the operation to the public by an effective means.
- (b) The plan required under paragraph (a)(1) must contain—
 - (1) information about any obstruction to flight; and
 - details of the emergency landing capability of the aircraft used;
 and
 - (3) details of any co-ordination that may be necessary with the appropriate air traffic control service.
- (c) A pilot-in-command of an aircraft performing an agricultural aircraft operation over a congested area of a city, town or settlement, must comply with the plan that is required under paragraph (a)(1).

(d) The holder of the agricultural aircraft operator certificate must retain the plan required under paragraph (a)(1) for a period of at least 2 years from the date that the operation is completed.

137.207 Personnel requirements

The holder of an agricultural aircraft operator certificate must continue to employ, engage or contract the senior persons specified in rules 137.153(1) and (2).

137.209 Changes to operations

A holder of an agricultural aircraft operator certificate must—

- notify the Director in writing of any change that affects the currency of any information required by the approved CAA form; and
- (2) obtain the approval of the Director before changing any of the following—
 - (i) the chief executive or any person referred to in rule 137.153(2):
 - (ii) the system for safety management, if the change is a material change.

Subpart F — Instruments and Equipment

137.251 Purpose

This Subpart prescribes the instruments and equipment required in addition to the Part 91 requirements for aircraft to be used for an agricultural aircraft operation performed under this Part.

137.253 General

No person may commence an agricultural aircraft operation unless—

(1) the aircraft is equipped with the type and number of instruments and equipment required in accordance with Part 91 and this Subpart; and

- (2) the instruments and equipment installed in the aircraft comply with the relevant specifications and airworthiness design standards listed in—
 - (i) Appendix D to this Part; and
 - (ii) Appendix C to Part 21; and
 - (iii) Part 26; or
 - (iv) alternative specifications or standards acceptable to the Director; and
- (3) the instruments and equipment are installed in accordance with the aircraft manufacturer's instructions or other instructions acceptable to the Director; and
- (4) except as may be provided by a MEL approved under Part 91 for use for that aircraft, the instruments and equipment installed in the aircraft are in an operable condition.

137.255 Seating and restraints

The operator of an agricultural aircraft must ensure that the aircraft is equipped with a shoulder harness for each crew seat.

137.257 Additional instruments

The operator of an agricultural aircraft must ensure that the aircraft is equipped with a slip indicator.

137.259 Additional equipment

The operator of an agricultural aircraft must ensure that the aircraft is equipped with—

- (1) approved hoppers or spray tanks as applicable; and
- (2) a means of indicating to the pilot the upper level of the hopper contents; and
- (3) a jettison system for aeroplanes equipped with internal hoppers or spray tanks; and

- (4) applicable placarding in accordance with Appendix D including—
 - (i) hopper or spray tank maximum structural load as specified in the aircraft flight manual; and
 - (ii) passenger locations; and
 - (iii) flight limitations; and
 - (iv) jettison capability.

Appendix A — Third Party Risk

A third party risk exists where there is a third party, or property of a third party, within the take-off area prescribed in Figure 1.

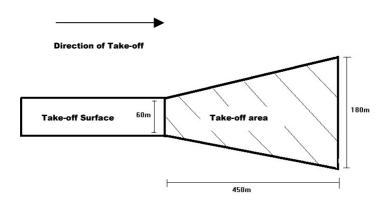


Figure 1.

Appendix B — Overload Weight Determination

(a) The pilot procedures required by rule 137.103(a) consist of—

- (1) finding the MCTOW in the aeroplane flight manual and the original aeroplane limit load factor; and
- (2) locating the 'original aeroplane limit load factor' on the horizontal axis of figure 2, going vertically up to the reference line and then horizontally to the vertical axis to read the 'maximum recommended percentage weight increase'; and
- (3) increasing the original category MCTOW by this percentage to find the new maximum take-off weight.

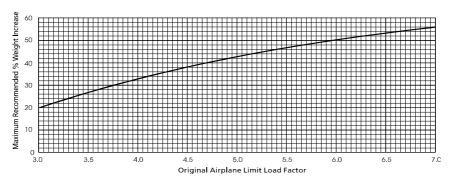


Figure 2.

- (b) When considering whether to operate up to this new maximum takeoff weight, the pilot must take the following factors into account:
 - (1) the pressure altitude of the aerodrome;
 - (2) the ambient temperature at the aerodrome;
 - (3) the runway surface type and condition;
 - (4) the runway slope in the direction of take-off;
 - (5) the headwind or tailwind component in the direction of the takeoff:
 - (6) any other factors that may affect the performance of the operation.

Appendix C

Table C.1 Senior person responsible for agricultural operations (chief pilot)

Document required	Has held, or holds a current grade 1 agricultural rating. Holds a current pilot chemical rating if applicable.
Experience	Has practical experience acceptable to the Director appropriate for the type of operation being conducted.

Table C.2 Senior person responsible for the system for safety management

Competency	Demonstrate competency relevant to systems of safety management.
	A working knowledge of the applicable Civil Aviation Rules and safety management requirements.
Experience	Experience and background relevant to the management of safety systems and the activities of the organisation.

Appendix D — Instruments and Equipment Airworthiness Design Standards

Instruments and equipment required by Subpart F must meet the following specifications and requirements:

D.1 Seating and restraints

Seats and shoulder harnesses must be designed using an ultimate forward and resulting inertia force of 12g.

D.2 Reserved

D.3 Hoppers and spray tanks

(a) A hopper or spray tank and its support structure that is situated in such a position that it could injure an occupant if it came loose in a minor crash

landing must be designed using an ultimate forward and resulting inertia force of 12g.

- (b) A hopper or spray tank and its support structure that is situated in front of the crew must be designed using ultimate inertia forces of—
 - (1) 1.5g rearwards; and
 - (2) 1.0g sideways.
- (c) For the purposes of paragraph (a) and (b), the hopper or spray tank must be assumed to be filled to the maximum load specified in the aircraft flight manual.

D.4 Hopper upper level contents

Hoppers must be provided with a means for the pilot to detect the upper level of the contents, by indication or observation, for all loads in excess of half the maximum hopper load specified in the aircraft flight manual, allowing for the likely range of agricultural material densities to be carried.

D.5 Jettison system

- (a) A jettison system must be—
 - (1) simple to operate; and
 - (2) designed so that once the control is selected by the pilot the load will fully discharge without requiring the pilot to continue holding the control.
- (b) The capability of the jettison system must be—
 - (1) demonstrated by a flight test using—
 - (i) the maximum permitted load of Superphosphate specified in the flight manual; and
 - (ii) when specialised role equipment is fitted, the maximum permitted load of the agricultural material typically used when that role equipment is fitted; and
 - (2) specified in the aeroplane flight manual.

D.6 Markings and placards

D.6.1 General

- (a) Markings and placards must be displayed in a conspicuous place that may not be easily erased, disfigured, obscured, or removed.
- (b) Units used on markings and placards must be the same as those on the related instrument or in the related aircraft flight manual.

D.6.2 Hopper or spray tank maximum loadings

A placard stating the maximum hopper or spray tank load must—

- (1) be located—
 - (i) adjacent to the hopper or tank filler; and
 - (ii) in full view of the normal loading positions; and
- (2) state a maximum load not exceeding the permitted maximum hopper load.

D.6.3 Jettison capability

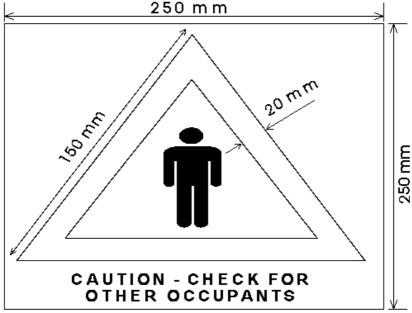
Agricultural aeroplanes equipped with a jettison system in accordance with rule 137.259(3) must have a placard with the following wording displayed in the cockpit and in view of the pilot:

CAUTION

The jettison capability of this aeroplane may differ depending on the aeroplane configuration and the type and condition of the material to be dispensed.

D.6.4 Passenger locations

For each passenger position not readily visible from the outside of an aircraft, the exterior must be marked on both sides of the fuselage adjacent to the passenger position with the following diagram:



A black figure within a red triangle on a white background.

D.6.5 Aeroplane flight limitations

(a) A placard or placards with the following wording must be displayed in the cockpit of an agricultural aeroplane and in view of the pilot:

WARNING

Operation of this aeroplane above the MCTOW requires a minimum jettison capability of at least 80% of the maximum permitted load within 5 seconds for the configuration being used.

CAUTION

This is an agricultural aeroplane. All aerobatic manoeuvres, including spins, prohibited. Avoid severe flight manoeuvres.

(b) A "Caution" placard that complies with the wording of 137 D.6.5 that was in force on 11 December 2003 may continue to displayed for compliance with the CAUTION placard required under D.6.5(a).